Dexia Group Annual Shareholders Meeting

Brussels, May 16th 2018



Annual Shareholders Meeting

Please turn off your mobile phone



Photography, filming and recording is prohibited

Annual Shareholders Meeting Disclaimer

- This presentation and the information contained therein are provided for informational purposes only. No representation or warranty is made as to the adequacy, accuracy, reliability or completeness of such information.
- This presentation does not constitute and shall not be interpreted as constituting a public offer of securities issued by Dexia or by any other entity of Dexia group.
- Certain figures in this presentation have not been audited. In addition, this presentation contains projections and financial estimates which are based on hypotheses, objectives and expectations linked to future events and performances. No guarantee can be given as to the realization of these forecasts which are subject to uncertainties relating to Dexia, its subsidiaries and their assets (such as, inter alia, changes within the industry and in the general economic climate, the development of the financial markets, changes in the policies of central banks and/or governments, or of regulations at global, regional or national level). The actual results could significantly differ from the projected results. Unless required by law, Dexia shall not be obliged to publish any modifications or updates of these forecasts.
- The information included in this presentation, insofar as it relates to parties other than Dexia, or is extracted from external sources, has not been subject to independent verification.
- Neither Dexia, nor any of its affiliated companies, or their representatives can be held liable for any negligence or any damages which may result from the use of this presentation or anything related to this presentation.

Annual Shareholders Meeting Agenda

Section 1	Achievements of the Year
Section 2	Financial Results 2017
Section 3	Looking Ahead
Section 4	Activity of the Board and Committees
Section 5	Human Resources

Annual Shareholders Meeting Agenda

Section 1	Achievements of the Year					
Section 2	Financial Results 2017					
Section 3	Looking Ahead					
Section 4	Activity of the Board and Committees					
Section 5	Human Resources					

Achievements of the Year

Active management of the balance sheet and credit risk

- Favourable market conditions allowing the sale of large volumes of assets, focusing on sovereign exposures, covered bonds and loans to local public sector in the US and in France, with limited losses
- Focus on highly risk weighted assets to support the Group's solvency
- Derisking to improve the Group's risk profile, with the divestment of EUR 343 million of exposures on Puerto Rico
- No numerical targets set by European Commission in terms of asset disposal; commitment to accelerate the deleverage of commercial portfolios if market conditions are favourable

Asset sales

EUR 9.9 bn

Early redemptions

EUR 1 bn

Natural amortization

EUR 9.1 bn

Reduction of the Group's balance sheet size

31/12/2016 31/12/2017

Balance sheet EUR 213 bn EUR 181 bn

Asset portfolio EUR 117 bn EUR 95 bn

Achievements of the Year Reducing the Group's footprint

On-going simplification of the Group's structure

- Dissolution of Dexia Delaware LLC
- Merger of CLF Banque with DCL
- Deconsolidation of Dexia Crediop Ireland

Sale of the participation of DCL in Dexia Israel

- On 19 March 2018, sale of the 58.9% stake held by DCL in Dexia Israël to institutional investors
- Sale completing the mandatory divestment process of the Group's commercial franchises as per the EC decision dated December 2012

Achievements of the Year

Strengthening the operating model of the Group

Signature of an outsourcing agreement with Cognizant

- On 5 October 2017, signature of a long term agreement with Cognizant to collaborate on IT and back office services
- Greater flexibility of the cost structure, to align the cost trajectory with the progressive reduction of the Group's balance sheet
- Strengthening of the Group's operating model
- Offering long term career perspectives to employees transferred to Cognizant
- Creation of an internal watchtower to manage the outsourcing contracts and supervise the execution of the outsourced functions

Improve and secure IT capacity

 Contract with Cognizant covering three fields: update of the Group's IT infrastructure, IT maintenance service and IT support for internal projects

Streamlining the management of projects

- Development of a dedicated team in charge of project management, allowing a better resource allocation
- Implementation of a new methodology to monitor projects leading to an improved management of projects through higher coordination and prioritization of needs

Annual Shareholders Meeting Agenda

Section 1	Achievements of the Year
Section 2	Financial Results 2017
Section 3	Looking Ahead
Section 4	Activity of the Board and Committees
Section 5	Human Resources

Favorable evolution of exogenous factors, reinforcing the impact of managerial actions

Interest rates

 Progressive increase of interest rates over 2017, despite a slight downturn at year-end in the euro area

Exchange rates

Strengthening of the euro vs. other main currencies

Credit spreads

- Spread tightening in 2017, particularly on Portuguese and Italian sovereigns, supported by an accommodating monetary policy (quantitative easing)
- Strong volatility in the first half-year, in the context of French elections

Impacts for Dexia (Dec. 2017 vs. Dec. 2016)

Decrease of the net cash collateral posted

EUR -6.2 Bn

Balance sheet reduction

EUR -31.8 Bn (-15%)

Positive evolution of the AFS reserve

EUR +1.4 Bn

Loss of EUR -462 million recorded in 2017

Net income Group share: EUR -462 million



Recurring result

-302 M€

- EUR -89 million of banking taxes and regulatory contributions
- EUR -114 million resulting from an adjustment on hedging relationships
- EUR -58 million due to additional provisioning and sales of exposures on Puerto Rico



-64 M€

 Negative contribution of accounting elements in an amount of EUR -64 million



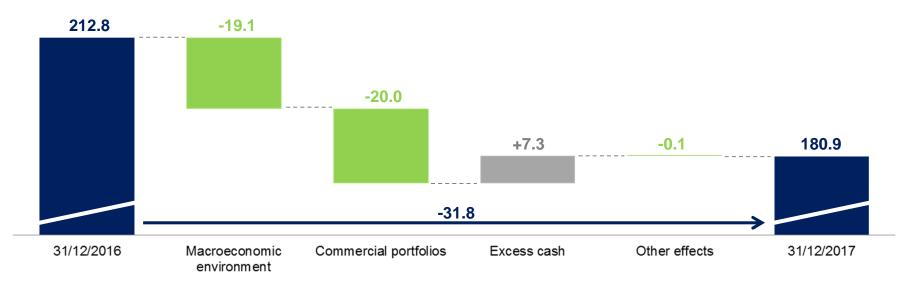
-96 M€

- EUR -41 million of losses associated with the active balance sheet management
- EUR -52 million resulting from the breakdown of hedging relationships on Puerto Rico's exposures

15% decrease in total balance-sheet in 2017

Reduction of the total balance-sheet by EUR – 31.8 bn in 2017, to reach EUR 180.9 bn

EUR billion



- Decrease of commercial portfolios under the effect of natural amortization (EUR -9.1 bn) and sales and early redemptions (EUR -10.9 bn)
- Favorable impact of FX effects (EUR -2.8 bn) and of the increase of interest rates on derivatives and elements at fair value (EUR -9.7 bn) and on the cash collateral posted by the Group (EUR -6.5 bn)
- Strengthening of the cash buffer following the decision of the European Central Bank limiting the access to Eurosystem for wind-down entities (EUR +7.3 bn)

Total capital ratio at 20.4% to be compared with a regulatory requirement of 9.875%

Strengthening of solvency since the end of 2016

- Decrease of risk weighted assets (RWA) driven by the reduction of asset portfolios, combined with the targeted sale of highly weighted assets
- Deduction of an additional 20% of the AFS reserve from the regulatory capital, that partly offsets the impact of the decrease of RWAs

Conversion of the preference shares subscribed in 2012 by the Belgian and French States into ordinary shares

- In December 2017, conversion of the preference shares subscribed in 2012 by the Belgian and French States into ordinary shares, resulting in an increase of the weight of the Belgian and French States in the shareholding structure to 99.5%
- Capital conversion plan requested by the European Central Bank to ensure the observance of capital ratios
- Issue of profit shares bearing Contingent Liquidation Rights (CLR) granted to the Belgian and French States to ensure the ongoing observance of the "burden sharing" requirements imposed by the European Commission

Progressive shift of funding mix to market funding

Decrease of funding need by EUR -21.7 bn in 2017

Change in net cash collateral posted

EUR -6.2 bn (to 26.5 bn)

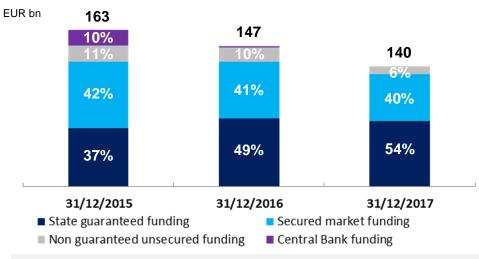
Decrease of commercial assets

EUR -22.4 bn (to 94.5 bn)

Increase of cash reserve

EUR +7.2 bn (to 10.5 bn)

Exit from Central Bank funding



- Announcement by the ECB on 21 July 2017 of the end of access to the main refinancing operations (MRO) granted by the ECB for wind down entities (including Dexia) as from January 2022
- Expected impact remaining limited for Dexia, due to the marginal contribution of the Central bank funding in the total funding mix

Outstanding under State guarantee

EUR 67.6 bn



€ 34.8 bn



€ 30.8 bn



€ 2.0 bn

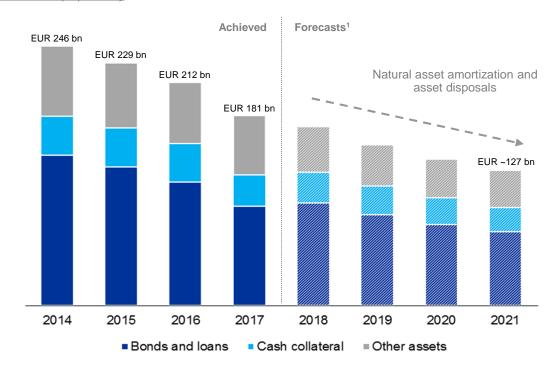
Annual Shareholders Meeting Agenda

Section 1	Achievements of the Year
Section 2	Financial Results 2017
Section 3	Looking Ahead
Section 4	Activity of the Board and Committees
Section 5	Human Resources

Looking ahead Balance Sheet

Indicative¹ Run Off Balance Sheet 2014-2021

For illustration purpose only



- Total assets expected to be reduced by ~48% over the period 2014 2021 due to natural portfolio amortization and asset disposals, not compensated by new assets origination
- Balance sheet total sensitive to exogenous factors, as the amount of cash collateral posted and fair value items may be impacted by interest rate and exchange rate movements
- No numerical targets set by European Commission in terms of asset disposal; deleveraging mainly driven by asset value optimization

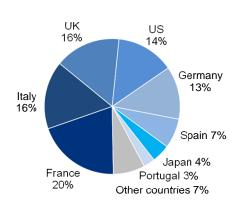
Looking ahead

Commercial portfolios with a good asset quality

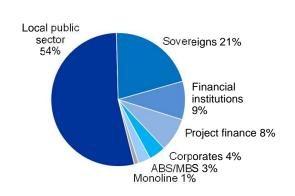
Key figures (EAD² in %)

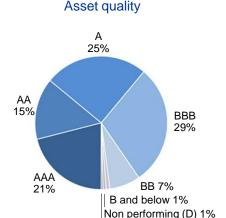
Scope: Dexia Crédit Local, as at 31/12/2017

Breakdown by country



Breakdown by type of counterparty





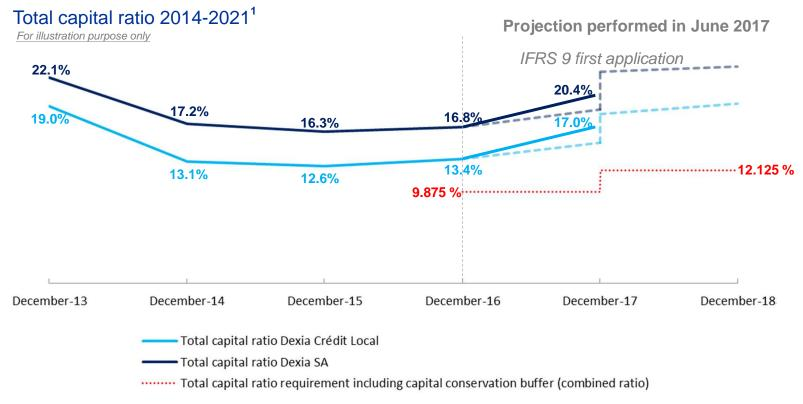
Non rated < 1%

- Portfolio reflecting Dexia's previous positioning of former leader in public financing, mainly concentrated in Western Europe and in the US
- Assets well rated, ~90% investment grade, with a low cost of risk
- Very low level of Non Performing Loans; most of the Non Investment Grade assets being in the BB range
- Concentration on specific sectors and counterparts, involving a cautious risk supervision

Number of exposures	20,135			
Number of debtors	6,078			
Commitments (EAD ²)	EUR 141.4 billion			
o/w Loans	EUR 73.4 billion			
o/w Bonds	EUR 57.2 billion			

Looking ahead

Solvency



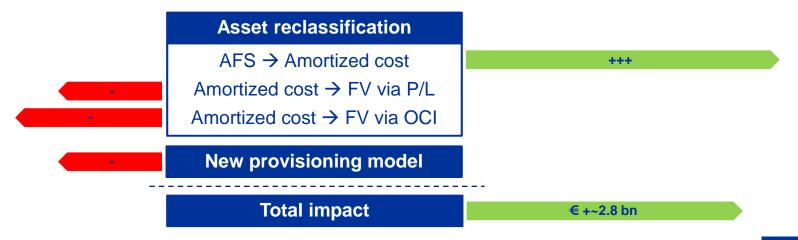
- Solvency under pressure due to the structurally loss-making nature of Dexia, despite the reduction of RWAs
- Capital enhancing measures undertaken since 2016 and first-time application of IFRS 9 having a significant supportive impact on solvency ratios
- Actual total capital ratios as at 31/12/2017 higher than initially projected
- Projections highly sensitive to assumptions on the economic and financial environment, as well as on the regulatory and accounting framework
- As from 2018, increasing solvency requirements imposed by the ECB, converging with the ones of banks with similar size and risk profile

18

Looking ahead

Positive impact of IFRS 9 first time application on regulatory capital, in an amount of EUR ~2.8 bn

- On 1 January 2018, implementation of IFRS 9 including:
 - A new approach for the classification and measurement of financial assets, which is driven by the business model in which an asset is held and its contractual cash flow characteristics
 - A single forward-looking model for the impairment based on expected credit losses
- First time application of IFRS 9 resulting in a positive impact of EUR ~2.8 billion on regulatory capital, corresponding to an increase by ~500 bps of solvency ratios
 - Positive impact resulting from the reclassification of assets allowed by the new accounting standard, in particular of assets available for sale to the category "amortized cost", involving the cancellation of latent gains and losses observed in equity under IAS 39
 - Limited increase by EUR 0.2 billion in the amount of provisions, following the adoption of the new impairment model



Annual Shareholders Meeting Agenda

Section 1	Achievements of the Year
Section 2	Financial Results 2017
Section 3	Looking Ahead
Section 4	Activity of the Board and Committees
Section 5	Human Resources

Activity of the Board and Committees Regular meetings

Number of meetings							
	2011	2012	2013	2014	2015	2016	2017
Board of Directors	20	25	13	12	9	12	10
Audit Committee	12	11	5	6	6	6	7
Risk Committee	12		J	J	5	7	11
Strategic Committee ¹	8	3	1	1	-	-	-
Appointments Committee	9	7	5	4	6	8	5
Remuneration Committee					6	6	4

- Topics regularly dealt with by the board of directors and the specialised committees:
 - The execution of the revised orderly resolution plan and the review of alternative options
 - The Group's liquidity situation, SREP, Pillar II
 - The Group's solvency position, ICAAP
 - The Risk Appetite Framework
 - The management of asset portfolios and the deleveraging program
 - The conversion of preference shares hold by the Belgian and French States
 - The first time application of IFRS 9
 - The compliance and internal control policies
 - Strategic and IT projects
 - Governance issues
 - The follow up of audit recommendations

Annual Shareholders Meeting Agenda

Section 5	Human Resources
Section 4	Activity of the Board and Committees
Section 3	Looking Ahead
Section 2	Financial Results 2017
Section 1	Achievements of the Year

Human Resources 2017 remuneration report

- No change in the individual compensation of the members of the Management board
- Members of the Management Board, the Executive Committee and the Group Committee not entitled to variable remuneration
- Strict compliance with the legislative requirements regarding compensation at a national, European and international level
- Sustained dialogue with social partners
- Transfer of IT and Back Office teams to Cognizant (150 employees in 2 waves: November 2017 / May 2018)

Dexia Group Annual Shareholders Meeting

Brussels, May 16th 2018



Procédure de vote - Stemprocedure

Voer uw stemkaart in

Insérez votre carte de vote

Barcode bovenaan en naar u gericht



Code barres au-dessus face à vous





Laat de kaart in het stemtoestel

- tussen de stemmingen
- na de vergadering

Laissez la carte dans le boîtier

- entre les votes
- après la réunion

Is de kaart niet goed ingebracht, dan verschijnt er een waarschuwing

Si la carte est mal insérée, un avertissement s'affiche



Na de vergadering

Après la réunion

Geef uw stemtoestel & -kaart weer af

Restituez votre boîtier & votre carte



Stem

Votez

- 1 Ja / Oui
- 2 Nee / Non
- 3 Onthouding / Abstention



Stem

Votez

- 1 Ja / Oui
- 2 Nee / Non
- 3 Onthouding / Abstention



Stem

Votez

- 1 Ja / Oui
- 2 Nee / Non
- 3 Onthouding / Abstention

Om uw stem te wijzigen, druk uw nieuwe keuze in

Pour modifier votre vote, appuyez sur un autre choix

Dexia Group Annual Shareholders Meeting

Brussels, May 16th 2018

